

Friday, January 06, 2017

FX Themes/Strategy/Trading Ideas

- The market collective abandoned the broad dollar with the JPY leading the way higher despite largely supportive US data points (ADP, initial claims, non-manufacturing ISM) and with the UST curve flattening from the backend.
- Earlier in the global day, USD fragility continued to be exacerbated by the sustained acute squeeze in the CNH and the collapse in the USD-CNH spot. Elsewhere, the FXSI (FX Sentiment Index) firmed slightly within Risk-Neutral territory with market participants distracted by USD volatility instead.
- Ahead, wariness towards the USD may continue to circulate ahead of the US NFP (1330 GMT) with some investor caution after the slightly underwhelming ADP last night. Essentially, the Trump trade may continue to undergo a re-assessment at this juncture with supports for the DXY expected at 101.35 ahead of 101.00.

Asian FX

- EM/Asian currencies floated higher again on Thursday and expect more of the same on the primary focus still expected to be on the renminbi and tonight's US NFP numbers.
- Over the weekend, China's foreign reserve numbers (watch the USD3th handle) are scheduled to be released and expect potential for headline-induced volatility next Monday. In the interim, the ACI (Asian Currency Index), after continuing to slip on Thursday for the second consecutive session, may be expected to track any further downside in the broad dollar.
- SGD NEER: The USD-SGD may continue to trade lock-step with its NEER-implieds into the end of the week. At current levels, the NEER is still relatively unchanged at around -0.07% below its perceived parity (1.4284). NEER-implied USD-SGD thresholds are perceptibly lower with -0.50% at 1.4356 and +0.50% at 1.4213, although we note persistent reluctance of the NEER to persist above parity.
- Meanwhile, note also that several volatility indicators for the SGD NEER and for USD-SGD have lit up, implying some cause for caution with respect to excessive spot moves. Technically, expect 1.4270/75 ahead of the 55-day MA (1.4221) to support ahead of the NFP barring further broad dollar gyrations in the interim.

Corporate FX & Structured Products Tel: 6349-1888 / 1881 Fixed Income & Structured Products Tel: 6349-1810

Investments & Structured Product Tel: 6349-1886

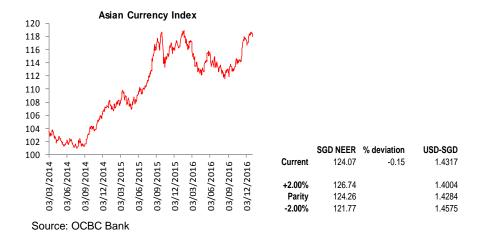
Interest Rate Derivatives Tel: 6349-1899

Treasury Research & Strategy
Tel: 6530-4887

Emmanuel Ng

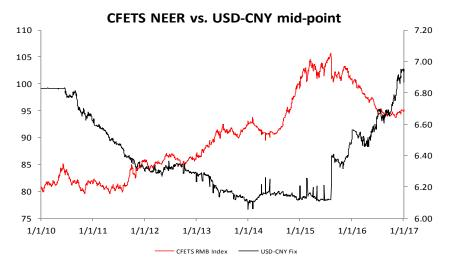
+65 6530 4073 ngcyemmanuel@ocbc.com





• CFETS RMB Index: The USD-CNY mid-point fell further to 6.8668 this morning from 6.9307 on Thursday (-0.92%), resulting in the CFETS RMB Index strengthening further to an implied 95.26 (+0.37%) at the fix (from 94.91 yesterday). With funding still elevated in the CNH and cited official presence, expect official management of the bilateral exchange rates to continue to take precedence. In the current USD environment, this has had

the effect of propping the CFETS RMB Index higher.



Source: OCBC Bank, Bloomberg

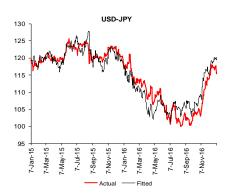
G7



Source: OCBC Bank

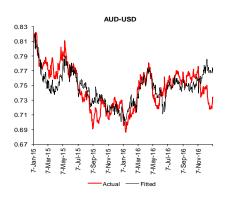
EUR-USD EUR-USD may continue to shadow its firming short term implied valuations in the near term. EZ December confidence indicators are on tap today but the final arbiter for the pair would be expected to be the US NFP. A break above 1.0615 risks an extension to 1.0650 and the 55-day MA (1.0677).





• USD-JPY Short term re-positioning may continue to trump (pun intended) implied valuations for the USD-JPY, with the spot likely to remain slightly dislocated and south of its model-implied confidence intervals. Stay top heavy and if 115.00 is perforated, the pair may search lower towards 114.55.

Source: OCBC Bank



• AUD-USD The surprise Australian trade surplus for November implies that the AUD-USD may continue to attempt to hook up with its relatively higher short term implied valuation. Expect investors to remain constructive on the pair in the near term after the break above 0.7300 with 0.7400 now on the horizon.

Source: OCBC Bank



• GBP-USD GBP continued to capitalize on USD weakness on Wednesday while the better than expected services/composite PMIs also provided a tailwind at the margins. In the near term therefore, the GBP-USD would have no qualms about tracking its firmer short term implied valuations. Technically however, expect the pair to be hampered somewhat by the 55-day MA (1.2418) and thereafter at 1.2450. Overall, not the best pairing to express near term USD fragility.

Source: OCBC Bank

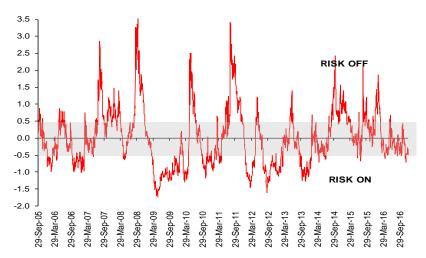


 USD-CAD Once again, USD-CAD managed to test briefly below 1.3200 on a mixture of firmer crude and a softer dollar landscape on Thursday. Meanwhile, implied short term valuations for the pair continue to soften and downside waypoints include 1.3200 before 1.3145 and the 200-day MA (1.3098).

Source: OCBC Bank



FX Sentiment Index



Source: OCBC Bank

1	M	<u>Cor</u>	<u>rela</u>	<u>ation</u>	Matr	<u> </u>
n	14051	~ -	001/	IDV	01.4	

Security	DXY	USGG10	CNY	SPX	MSELCA	CRY	JPY	CL1	VIX	ITRXEX	CNH	EUR
DXY	1.000	0.610	0.865	0.434	0.319	0.108	0.560	0.124	-0.034	-0.283	0.755	-0.982
SGD	0.939	0.694	0.801	0.456	0.415	0.243	0.671	0.236	-0.109	-0.332	0.701	-0.906
CHF	0.920	0.775	0.825	0.626	0.574	0.409	0.795	0.399	-0.169	-0.511	0.672	-0.871
CNY	0.865	0.530	1.000	0.539	0.403	0.203	0.559	0.160	-0.256	-0.310	0.836	-0.816
CNH	0.755	0.294	0.836	0.477	0.372	-0.007	0.323	-0.056	-0.337	-0.164	1.000	-0.761
PHP	0.640	0.545	0.726	0.496	0.498	0.440	0.569	0.361	-0.394	-0.243	0.626	-0.573
USGG10	0.610	1.000	0.530	0.769	0.646	0.728	0.939	0.763	-0.144	-0.816	0.294	-0.554
THB	0.567	0.621	0.605	0.432	0.615	0.468	0.747	0.414	-0.101	-0.363	0.348	-0.454
JPY	0.560	0.939	0.559	0.806	0.768	0.796	1.000	0.788	-0.222	-0.818	0.323	-0.468
CCN12M	0.512	0.846	0.581	0.934	0.615	0.627	0.851	0.656	-0.306	-0.936	0.419	-0.476
MYR	0.494	0.548	0.604	0.338	0.629	0.538	0.672	0.425	-0.120	-0.208	0.391	-0.375
KRW	0.236	-0.162	0.202	-0.406	-0.634	-0.394	-0.283	-0.414	-0.098	0.452	0.147	-0.257
IDR	0.140	-0.261	0.229	-0.557	-0.084	-0.219	-0.148	-0.301	0.337	0.640	0.123	-0.069
CAD	0.112	-0.594	0.014	-0.766	-0.667	-0.858	-0.624	-0.887	0.254	0.820	0.158	-0.157
INR	0.092	-0.381	0.267	-0.603	-0.207	-0.317	-0.282	-0.433	0.192	0.706	0.205	-0.035
TWD	-0.094	-0.125	-0.101	-0.385	-0.502	-0.087	-0.184	-0.111	-0.233	0.367	-0.232	0.120
GBP	-0.409	0.358	-0.255	0.382	0.473	0.803	0.455	0.794	-0.136	-0.509	-0.416	0.478
NZD	-0.410	0.278	-0.273	0.569	0.539	0.667	0.368	0.678	-0.141	-0.626	-0.333	0.441
AUD	-0.614	-0.288	-0.364	0.099	0.099	0.104	-0.151	0.104	0.021	-0.168	-0.349	0.628
EUR	-0.982	-0.554	-0.816	-0.398	-0.242	-0.009	-0.468	-0.049	0.004	0.249	-0.761	1.000

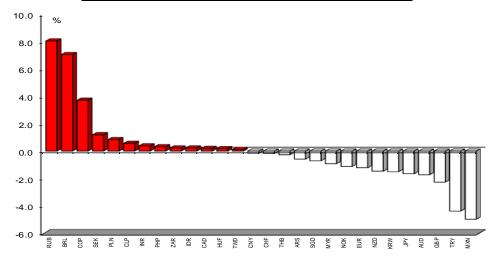
Source: Bloomberg

	S2	S1	Current	R1	R2
EUR-USD	1.0341	1.0500	1.0586	1.0600	1.0631
GBP-USD	1.2200	1.2300	1.2390	1.2400	1.2431
AUD-USD	0.7160	0.7300	0.7332	0.7400	0.7415
NZD-USD	0.6862	0.7000	0.7016	0.7070	0.7074
USD-CAD	1.3124	1.3200	1.3251	1.3300	1.3387
USD-JPY	115.00	115.16	115.91	116.00	118.66
USD-SGD	1.4243	1.4300	1.4308	1.4400	1.4547
EUR-SGD	1.5003	1.5100	1.5147	1.5160	1.5193
JPY-SGD	1.2211	1.2300	1.2345	1.2400	1.2434
GBP-SGD	1.7700	1.7706	1.7728	1.7800	1.8056
AUD-SGD	1.0356	1.0400	1.0490	1.0500	1.0556
Gold	1119.02	1125.40	1177.50	1184.10	1199.53
Silver	15.75	16.60	16.62	16.70	16.98
Crude	53.00	53.50	53.70	54.54	55.58

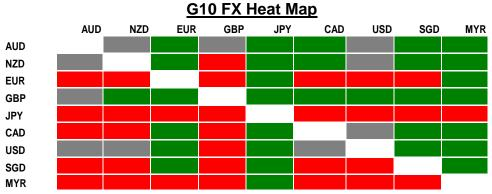
Source: OCBC Bank



FX performance: 1-month change agst USD



Source: Bloomberg



Source: OCBC Bank

USD JPY CNY SGD MYR KRW TWD THB PHP INR IDR USD JPY CNY SGD MYR KRW TWD THB PHP INR

Asia FX Heat Map

Source: OCBC Bank

IDR



FX Trade Ideas

					1 // 11	uuc i	acas		
	Inception		B/S	Currency	Spot	Target S	Stop/Trailing Stop	Rationale	
	TACTICAL								
1	19-Dec-16		s	AUD-USD	0.7294	0.7095	0.7395	FOMC outcome forcing a near term reassessment of carry	
2	27-Dec-16		s	GBP-USD	1.2276	1.1805	1.2515	A50 risks, UK current account deficits, broad USD strength	
	STRUCTURA	AL.							
3	25-Oct-16		В	USD-SGD	1.3919	1.4630	1.3560	Bullish dollar prospects, negative space for SGD NEER	
4	22-Nov-16		В	USD-JPY	110.81	123.40	104.50	Potential for a more activist Fed, static BOJ	
5	28-Nov-16		s	EUR-USD	1.0641	0.9855	1.1035	USD in ascendance, poiltical risk premium in EZ	
6	20-Dec-16 Bearish 2M AUD-USD Seagull Spot: 0.7243; Strikes: 0.7007, 0.7232, 0.7451; Cost: 0.41%							USD resilience, reassessment of carry, static RBA, sketchy fiscal outlook	
	RECENTLY (CLOSED							
	Inception	Close	B/S	Currency	Spot		Close	Rationale	P/L (%
1	18-Nov-18	08-Dec-16	s	AUD-USD	0.7397		0.7505	Potential negative side effects from new US administration	-1.44
2	14-Nov-16	13-Dec-16	В	USD-SGD	1.4172		1.4236	USD strength and EM jitters post-US elections	+0.45
3	01-Dec-16	29-Dec-16	В	USD-JPY	114.54		116.40	New lease of life for USD from higher UST yields	+1.78
4	19-Dec-16	30-Dec-16	s	EUR-USD	1.0464		1.0620	Ensuing hawkish Fed rhetoric post-FOMC	-1.41
5	27-Dec-16	02-Jan-17	В	USD-CAD	1.3530		1.3390	Policy dichotomy, Trump Trade, slight de-linking with crude	-1.09
6	20-Dec-16	05-Jan-17	В	USD-SGD	1.4481		1.4399	Hostile USD/risk appetite environment for Asian FX, SGD	-0.57

Source: OCBC Bank



This publication is solely for information purposes only and may not be published, circulated, reproduced or distributed in whole or in part to any other person without our prior written consent. This publication should not be construed as an offer or solicitation for the subscription, purchase or sale of the securities/instruments mentioned herein. Any forecast on the economy, stock market, bond market and economic trends of the markets provided is not necessarily indicative of the future or likely performance of the securities/instruments. Whilst the information contained herein has been compiled from sources believed to be reliable and we have taken all reasonable care to ensure that the information contained in this publication is not untrue or misleading at the time of publication, we cannot guarantee and we make no representation as to its accuracy or completeness, and you should not act on it without first independently verifying its contents. The securities/instruments mentioned in this publication may not be suitable for investment by all investors. Any opinion or estimate contained in this report is subject to change without notice. We have not given any consideration to and we have not made any investigation of the investment objectives, financial situation or particular needs of the recipient or any class of persons, and accordingly, no warranty whatsoever is given and no liability whatsoever is accepted for any loss arising whether directly or indirectly as a result of the recipient or any class of persons acting on such information or opinion or estimate. This publication may cover a wide range of topics and is not intended to be a comprehensive study or to provide any recommendation or advice on personal investing or financial planning. Accordingly, they should not be relied on or treated as a substitute for specific advice concerning individual situations. Please seek advice from a financial adviser regarding the suitability of any investment product taking into account your specific investment objectives, financial situation or particular needs before you make a commitment to purchase the investment product. OCBC and/or its related and affiliated corporations may at any time make markets in the securities/instruments mentioned in this publication and together with their respective directors and officers, may have or take positions in the securities/instruments mentioned in this publication and may be engaged in purchasing or selling the same for themselves or their clients, and may also perform or seek to perform broking and other investment or securities-related services for the corporations whose securities are mentioned in this publication as well as other parties generally.

Co.Reg.no.:193200032W